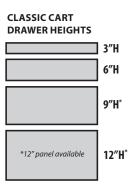
DESIGNING YOUR PERFECT LAKESIDE® CART IS EASY!

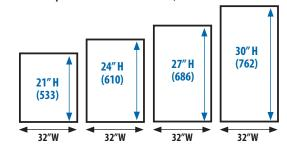
No matter what type of cart you need, make it uniquely your own by configuring the size and number of drawers, lock types, color and construction materials.

Determine the total number of 3", 6", 9" or 12" drawers you need

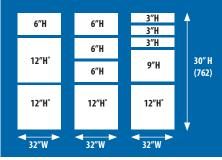
2. Select the appropriate cart size to accommodate your drawers



CUMULATIVE TOTAL DRAWER SPACE AVAILABLE (when added together, your drawer or panel heights must equal one of the sizes below)



Example: Below are some possible drawer configurations of a 30" H cart.



00000

3. Choose a lock type





B Breakaway Lock Bar Full cart or individual





P Push-Button with Key Override



E Electronic X Proximity Reader with Electronic Auto-lock with Kev Auto-lock and Key Override Override



LPR-SW Optional audit software for use with: E Electronic locks • X Proximity Reader

4. Select a color

K Key Lock Full cart

23 STANDARD COLORS (SOLID OR TWO-TONE) Antimicrobial powder coating; standard shell color is Telegraph Gray





20% | IGHTFR Than Traditional **All-Steel Carts**

LAKESIDE PREFERRED SERIES CARTS ARE PROUDLY MADE IN USA

