Item #	
Quantity	

Express Heat™ Mobile Self-Leveling Cabinets

Forced Air Heated - Stainless Steel



Models E917, E927, E937 E6200, E6205, E6206, E6207 E6208, E6209, E6210, E6211, E6212

Heat Plates Evenly and Faster With Greater Efficiency.

- Forced air heating system heats plates faster and more evenly
- Double wall, all-welded stainless steel cabinet construction
- Corner bumpers protect cabinet, furniture, and doors
- Single thermostatic control operates both dispensers
- Easy-Glide[™] design provides quiet, non-stick operation
- 4" Lake-Glide[®] casters all swivel, 2 with brake, extra-load



Forced Air Fan







Specifications:

Mobile Cabinet: Mobile cabinets shall be of all-welded stainless steel construction. Cabinets shall have 18-gauge top and 20-gauge sides and bottom and shall include bottom corner bumpers. Cabinet bottom shall have center clean out hole. Cabinet sides and top shall be double-wall to provide heat retention and energy efficiency. Casters shall be 4" (102 mm) diameter non-marking swivel (two with brake). Unit shall feature a heavy-duty independent undercarriage frame of galvanized steel to which casters shall be mounted. Two each stainless steel heat retaining dish covers shall be included. Units shall be NSF and UL listed.

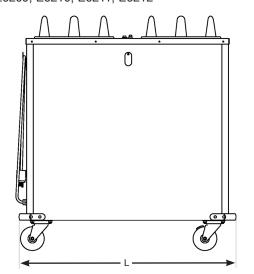
Dispenser Tubes: Dispenser tubes shall be of welded stainless steel construction and shall drop into mobile cabinet top openings and feature open side design to allow flow of heated forced air to dishes. Dispensers shall hang from cabinet opening by an 18-gauge flange ring, and feature three each 22-gauge vertical side supports welded to 20-gauge bottom plate. Self-leveling dish carriage shall be of welded stainless steel construction and shall travel vertically in dispenser tube with nylon guides for smooth operation. Carriage shall have 22-gauge removable dish platform. Dispensers shall feature flange-mounted perimeter extension springs, which are detachable from the dish carriage, to provide tension adjustment without tools for different weight dishes. *Adjust-a-fit®* model dispensers shall feature a diameter adjustment range of 3 1/4". Each dispenser shall have a vertical stacking capacity of 25" (635 mm). **Heating System:** Unit shall be 120 VAC 60 Hz, 6.5 amp and shall have a 7' (2134 mm) SOOW power supply cord with 5-15P NEMA plug for 120 VAC. Cabinet shall have interior mounted 235CFM Class F convection fan to distribute heat evenly inside the cabinet. Heat shall be provided by a single 750 watt Incoloy® heating element. The heating system shall feature a single on/off switch with power indicator light and thermostatic control knob for the heater

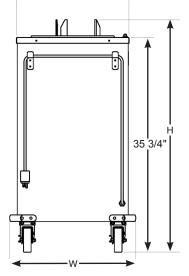
element and fan. Unit shall be capable of heating dishes up to 150° F evenly in 90 minutes.

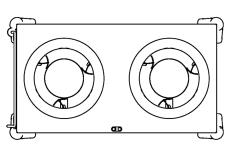
Models

E917, E927, E937, E6200 E6205, E6206, E6207, E6208 E6209, E6210, E6211, E6212

Forced Air Heated - Stainless Steel







Adjust-A-Fit Models

Model	Accommodates	Dimensions			Electrical		Ship
Model	Plate Size	W	L	Н	Watts	Amps	Weight
E917	4 1/4" to 7 1/2" (108 to 191)	20 3/4" (470	36 1/2" 571	39 1/8" 994)	750	6.5	124 (56.3 kg)
E927	6 1/2" to 9 3/4" (165 to 248)	20 3/4" (470	36 1/2" 571	39 1/8" 994)	750	6.5	136 (61.8 kg)
E937	8 3/4" to 12" (222 to 305)	22 3/4" (578	46 1/2" 1181	39 1/8" 994)	750	6.5	152 (69.1 kg)



Adjust-A-Fit® Diameter Adjustment

Regular Models

Model	Accommodates	Dimensions			Electrical		Ship
wodei	Plate Size	W	L	Н	Watts	Amps	Weight
E6200	Up to 5" (127)	20 3/4" (470	36 1/2" 571	39 7/8" 1013)	750	6.5	100 (45.2 kg)
E6205	5-7/8" to 6-1/2" (149 to 165)	20 3/4" (470	36 1/2" 571	39 7/8" 1013)	750	6.5	100 (45.2 kg)
E6206	5-7/8" to 6-1/2" (149 to 165)	20 3/4" (470	36 1/2" 571	39 7/8" 1013)	750	6.5	103 (46.7 kg)
E6207	6-5/8" to 7-1/4" (168 to 184)	20 3/4" (470	36 1/2" 571	39 7/8" 1013)	750	6.5	106 (48.1 kg)
E6208	7-3/8" to 8-1/8" (187 to 206)	20 3/4" (470	36 1/2" 571	39 7/8" 1013)	750	6.5	117 (53.1 kg)
E6209	8-1/4" to 9-1/8" (210 to 232)	20 3/4" (470	36 1/2" 571	39 7/8" 1013)	750	6.5	121 (54.9 kg)
E6210	9-1/4" to 10-1/8" (235 to 257)	20 3/4" (470	36 1/2" 571	39 7/8" 1013)	750	6.5	125 (56.9 kg)
E6211	10-1/4" to 11" (235 to 279)	22 3/4" (578	46 1/2" 1181	39 7/8" 1013)	750	6.5	138 (62.6 kg
E6212	11-1/4" to 12-1/4" (260 to 311)	22 3/4" (578	46 1/2" 1181	39 7/8" 1013)	750	6.5	148 (67.3 kg)



Spring Tension Adjustment

Dimensions in () denote metric milimeters, unless otherwise noted.

Options:

- □ Bottom perimeter bumper
- □ 8" (203 mm) vertical one-piece push handle



Lakeside Manufacturing, Inc.

4900 West Electric Avenue • West Milwaukee, WI 53219 U.S.A. 800-558-8565 • 414-902-6400 • Fax 414-902-6446 info@eLakeside.com • www.eLakesideFooservice.com