

Item # _____

Models B587, B588, B589, B591, B592, B593, B596, B597, B599

Save Labor and Reduce Breakage By Presorting Soiled Dinnerware Close To The Point Of Service

Presort dinnerware in the banquet area to

All-welded stainless steel U-frame construction

Slanted shelf drain system includes clear

and back rails to prevent drippage

Flat shelves feature marine front edge, side

Bottom primeter bumper protects walls and

Bottom shelf has slides to accommodate a 12" x 20" x 2" drain pan (not included)

Large 8" non-marking casters, 2 ea. fixed,

Built-in food scraper with plastic hanging waste

Reduce glassware breakage

is easy to clean and sanitize Angled shelves are pitched at 20°

Quantity___

Soiled Dish Breakdown Carts Stainless Steel



Model B588

Drain Pan Holder

Benefits

Features

reduce labor

plastic drain tube

doorways

bins available

2 or 4 ea. swivel

Plate Scraper

NSF



AIA #

Spec.

#

Specifications:

Unit shall be welded stainless steel, with U-frame leg construction. Shelves shall be 14 gauge, and shall be continuously bead welded to 1/8" thick angled legs. Shelves shall be configured in a combination of flat and slanted postions to acommodate trays, pans, dishes (flat) and glass/cup racks (slanted). Flat shelves shall feature marine front edge to prevent drippage, and edges turned up 4" on back and sides. Slanted shelves shall be pitched at 20°, and shall have a drain hole with drain hose to divert drippage from glass/cup racks. Hose shall drain into a 12" x 20" pan (not included) mounted under the bottom shelf. A full-perimeter bumper shall be mounted to frame bottom. An optional (included on models B591, B592, and B593) rubber plate scraper shall be mounted to unit side, and shall be removable for cleaning. Unit shall have six each extra-load plate type casters, two fixed center and four swivel, two each with brake (Model B591 shall have two each swivel and two each fixed casters). Swivel casters shall have shielded ball bearing races and zerk filltings for lubrication of swivel bearings. Caster wheels shall be 8" (203 mm) diameter with 2" wide, non-marking tread. Unit shall be NSF listed.

Lakeside Manufacturing, Inc.

4900 West Electric Avenue • West Milwaukee, WI 53219 U.S.A. 800-558-8565 • 414-902-6400 • Fax 414-902-6446 • info@eLakeside.com • www.eLakesideFoodservice.com

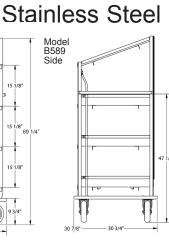
Soiled Dish Breakdown Carts

Models

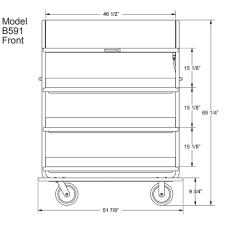
B587

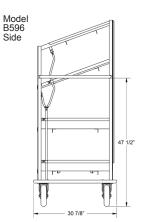
B588 B589 B591 **B592 B593**

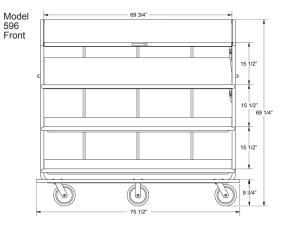


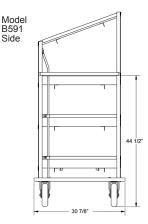


1.









Model Information

	1	1	o 11 <i>0</i>		CL 16				
Model	Shelves	w	Overall Size	н	Shelf Si W	ze (Flat) L	8" Casters	Shipping Wt.	Case Cube
B591	3 - Flat	30 7/8″	51 7/8″	69 1/4″	28″	46″	2 - Swivel	245 lb.	95 ft. ³
	1 - Angled	(783	1371	1759)	(711	1168)	2 - Fixed	(111 kg.)	(2.7 m ³)
B592	2 - Flat	30 7/8″	51 7/8″	69 1/4″	28″	46″	2 - Swivel	242 lb.	95 ft. ³
	2 - Angled	(783	1371	1759)	(711	1168)	2 - Fixed	(110 kg.)	(2.7 m ³)
B593	1- Flat	30 7/8″	51 7/8″	69 1/4"	28″	46″	2 - Swivel	248 lb.	95 ft. ³
	3 - Angled	(783	1371	1759)	(711	1168)	2 - Fixed	(113 kg.)	(2.7 m ³)
B587	1- Flat	30 7/8″	67 3/4"	69 1/4"	28″	62″	4 - Swivel	249 lb.	99 ft. ³
	3 - Angled	(783	1721	1759)	(711	1575)	2 - Fixed	(113 kg.)	(2.8 m ³)
B588	2- Flat	30 7/8″	67 3/4"	69 1/4"	28″	62″	4 - Swivel	246 lb.	99 ft. ³
	2 - Angled	(783	1721	1759)	(711	1575)	2 - Fixed	(112 kg.)	(2.8 m ³)
B589	3- Flat	30 7/8″	67 3/4"	69 1/4"	28″	62″	4 - Swivel	243 lb.	99 ft. ³
	1 - Angled	(783	1721	1759)	(711	1575)	2 - Fixed	(110 kg.)	(2.8 m ³)
B596	2- Flat	30 7/8″	75 1/2"	69 1/4"	28″	70″	4 - Swivel	313lb.	135 ft. ³
	2 - Angled	(783	1918	1759)	(711	1778)	2 - Fixed	(142 kg.)	(3.8 m ³)
B597	1- Flat	30 7/8″	75 1/2"	69 1/4"	28″	70″	4 - Swivel	310 lb.	135 ft. ³
	3 - Angled	(783	1918	1759)	(711	1778)	2 - Fixed	(140 kg)	(3.8 m ³)
B599	3 - Flat	30 7/8″	75 1/2″	69 1/4″	28″	70″	4 - Swivel	312 lb.	135 ft. ³
	1 - Angled	(783	1918	1759)	(711	1778)	2 - Fixed	(142 kg.)	(3.8 m ³)

Spec.

Optional Accessories

□ Plate scraper (included on models B951, B592, B593) Extra hanging waste bin (models B951, B592, B593) Pneumatic wheels



MOVING FOODSERVICE FORWARD™

Measurements in () denote metric millimeters, unless otherwise specified.

Hanging waste bin(s) (1 included on models B951, B592, B593)

Lakeside Manufacturing, Inc.

4900 West Electric Avenue • West Milwaukee, WI 53219 U.S.A. 800-558-8565 • 414-902-6400 • Fax 414-902-6446 info@eLakeside.com • www.eLakesideFooservice.com

Lit# SDBC 0617

Lakeside reserves the right to modify specifications or discontinue models without prior notification. **TD-2**