LAKESIDE[®]

Item # _____ Quantity _____

Mobile Self-Leveling Dispensers

Open Tubular Style - Adjust-a-Fit[®] Adjustable Diameter



Models 772, 773, 774, 776, 777, 778, 782, 783 784, 786, 787, 788, 792, 793, 796, 797

Adjustable Diameter And Dispensing Height Adjustments Without Tools

- Three tube sizes, each with a 3¹/₄" diameter adjustment range.
- Height adjustment springs detach and attach from inside the dispenser. No need to remove dispenser from mobile unit.
- High-strength easy-to-clean stainless steel tubular frame.
- Easy-Glide[™] design provides quiet, non-stick operation.
- Each heated dispenser features its own thermostatic control.
- 4" Lake-Glide[®] casters all swivel, 2 each with brake.



Optional Round Corner Bumper

Specifications

Mobile Frame: Mobile frame shall be of 18-gauge wall stainless steel 1" tubing. Tubing frame shall be of "U-frame" design with bottom tie bars for extra strength. Units shall have 18-gauge top and bottom shelves to provide dispenser tube stability. Top and bottom shelves shall be bolted to tubular frame. Casters shall be 4" (102 mm) diameter extra-load swivel stem type (two with locking brake). Units shall be NSF listed.

Dispenser Tubes: Dispenser tubes shall be of welded stainless steel construction and shall drop into top and lower shelf openings. Dispensers shall hang from top shelf opening by an 18-gauge flange ring and feature three each 22-gauge vertical side supports welded to 20-gauge bottom plate. Self-leveling dish carriage shall be of welded stainless steel construction and shall travel vertically in dispenser tube with three sets of nylon roller guides running in vertical tracks for smooth operation. Carriage shall have 22-gauge removable dish platform. Dispensers shall feature flange mounted perimeter extension springs, which are detachable from the dish carriage to provide proper dish height adjustment without tools. Dispensers shall also feature three stainless steel dish guides running the entire height of the dispenser. Dish guides shall pivot to provide diameter adjustability of 3-1/4" (83 mm) without tools or removing components to accommodate various diameter dishes. Each dispenser shall have a vertical stacking capacity of 25" (635 mm).

Heated Models Only: Unit shall be 120 VAC 60 Hz and shall have 6' (1829 mm) power supply cord with 5-15P NEMA plug (5-20P on Model 797) for 120 VAC. Cabinet shall have interior mounted electrical junction box with twist-lock receptacles for individual power to each dispenser. Dispenser tubes shall be fully enclosed in 22-gauge stainless steel, and have a circular bottom mounted 300 or 450 watt heater element to provide convection heat. Heating system shall feature thermostatic control in a tamper protective location with safe high-end shut-off. Control shall have Infinite settings between low and high temperature cut-outs. Thermostat shall be field adjustable for average interior air temperature between 100°F (38°C) and 175° F (79°C) at middle adjustable thermostatic setting. On-off switch and power indicator light shall be mounted on top flange of dispenser. Average dish temperature rise of 40°F (22°C) above ambient shall be achieved within one hour of initial heating cycle at middle adjustable thermostatic setting. Mobile frame and dispenser tubes shall be U.L. listed.

Lakeside Manufacturing, Inc.

4900 West Electric Avenue • West Milwaukee, WI 53219 U.S.A. 800-558-8565 • 414-902-6400 • Fax 414-902-6446 • info@eLakeside.com • www.eLakesideFoodservice.com

Lakeside reserves the right to modify specifications or discontinue models without prior notification



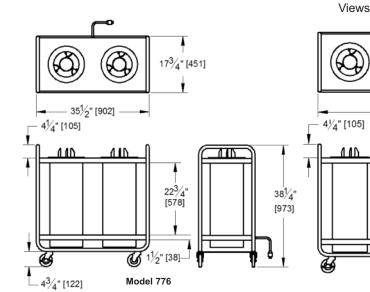
Models

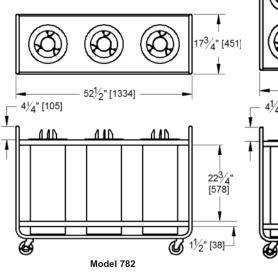
Mobile Self-Leveling Dispensers

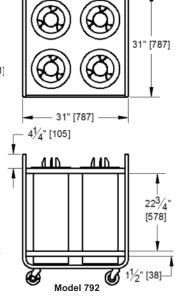
Тор

772, 773, 774 776, 777, 778 782, 783, 784 786, 787, 788 792, 793, 796, 797

Open Tubular Style - Adjust-a-Fit® Adjustable Diameter







Model Information

AutoCAD drawings available through KCL CADalog

Model	Adjusts To Fit Plate Size		Overall Size						Electrical			(1)
			w	L	Н	(W	L	H)	Watts	Amps	lbs.	(kg.)
2-Stack I	Unheated Models											
772	4-1/4" to 7-1/2"	(108 to 191)	17-3/4"	35-1/2"	38-5/16"	(457	902	989)			87	(39.5)
773	6-1/2" to 9-3/4"	(165 to 248)	17-3/4"	35-1/2"	38-5/16"	(457	902	989)			95	(43.1)
774	8-3/4 to 12"	(222 to 305)	17-3/4"	35-1/2"	38-5/16"	(457	902	989)			105	(47.6)
3-Stack	Unheated Models											
782	4-1/4" to 7-1/2"	(108 to 191)	17-3/4"	45-3/4"	38-5/16"	(451	1162	989)			119	(54.0)
783	6-1/2" to 9-3/4"	(165 to 248)	17-3/4"	45-3/4"	38-5/16"	(451	1162	989)			129	(58.5)
784	8-3/4 to 12"	(222 to 305)	17-3/4"	52-1/2"	38-5/16"	(451	1334	989)			142	(64.4)
4-Stack I	Unheated Models											
792	4-1/4" to 7-1/2"	(108 to 191)	31"	31"	38-5/16"	(664	664	989)			141	(64.0)
793	6-1/2" to 9-3/4"	(165 to 248)	31"	31"	38-5/16"	(664	664	989)			153	(69.4)
2-Stack I	Heated Models											
776	4-1/4" to 7-1/2"	(108 to 191)	17-3/4"	35-1/2"	38-5/16"	(457	902	989)	600	5.0	93	(42.2)
777	6-1/2" to 9-3/4"	(165 to 248)	17-3/4"	35-1/2"	38-5/16"	(457	902	989)	900	7.5	102	(46.3)
778	8-3/4 to 12"	(222 to 305)	17-3/4"	35-1/2"	38-5/16"	(457	902	989)	900	7.5	113	(51.3)
3-Stack I	Heated Models											
786	4-1/4" to 7-1/2"	(108 to 191)	17-3/4"	45-3/4"	38-5/16"	(451	1162	989)	900	7.5	127	(57.6)
787	6-1/2" to 9-3/4"	(165 to 248)	17-3/4"	45-3/4"	38-5/16"	(451	1162	989)	1350	11.3	139	(63.1)
788	8-3/4 to 12"	(222 to 305)	17-3/4"	52-1/2"	38-5/16"	(451	1334	989)	1350	11.3	153	(69.4)
4-Stack I	Heated Models											
796	4-1/4" to 7-1/2"	(108 to 191)	31"	31"	38-5/16"	(664	664	989)	1200	10	147	(66.7)
797	6-1/2" to 9-3/4"	(165 to 248)	31"	31"	38-5/16"	(664	664	989)	1350	11.3	161	(73.0)

OPTIONAL ACCESSORIES

□ Stainless steel dispenser tube covers □ 208/240 VAC 60Hz (heated models)

□ 220 VAC 50 Hz (heated models)

LAKESIDE

MOVING **FOODSERVICE** FORWARD™

Round corner bumpers
Lakeside Manufacturing, Inc.

4900 West Electric Avenue • West Milwaukee, WI 53219 U.S.A. 800-558-8565 • 414-902-6400 • Fax 414-902-6446 info@eLakeside.com • www.eLakesideFoodservice.com

Spec. #

AIA #